

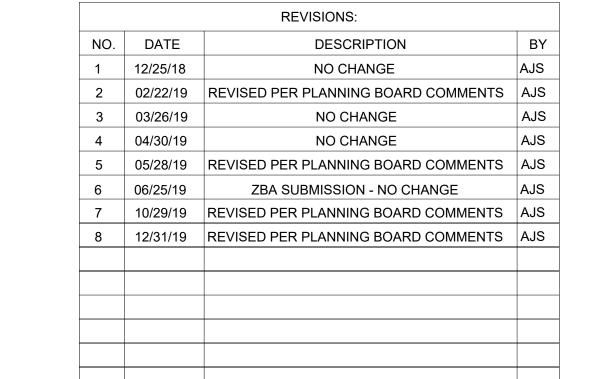
View from Tioronda Avenue











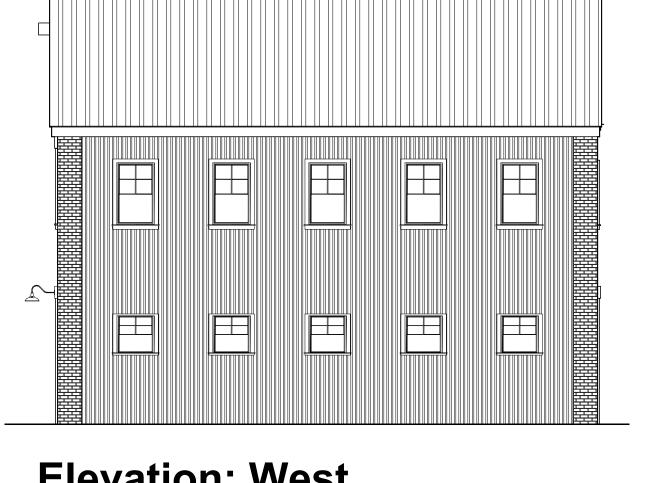
ROOF:
GALVALUME RIBBED ROOFING AND
SHEET METAL EAVE. GALVALUME
GUTTERS AND LEADERS

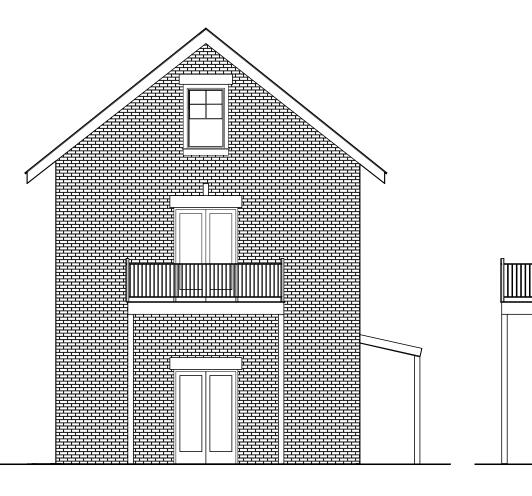
OVER WINDOWS IN BRICK WALLS.

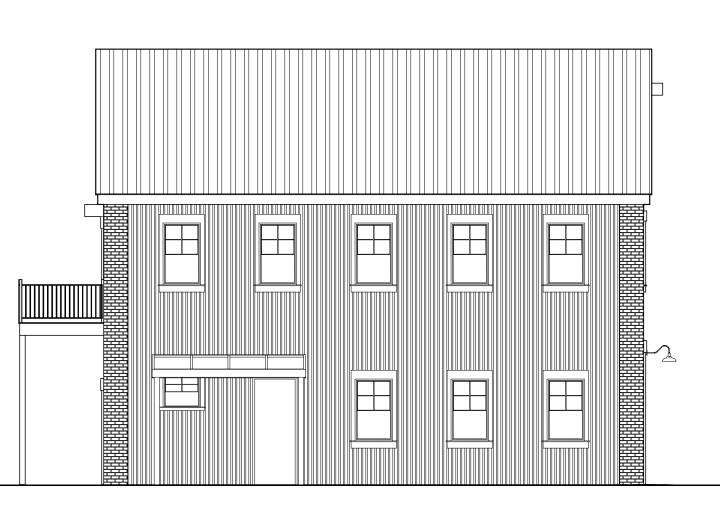
SECTIONAL GARAGE DOORS WITH CLEAR GLASS PANELS. COLOR:

Views of Garage / Workshop









Elevation: North

Elevation: West $\frac{1}{8}$ " = 1'-0"

Elevation: South $\frac{1}{8}$ " = 1'-0"

Elevation: East

 $\frac{1}{8}$ " = 1'-0"

ROOF BULKHEADS: CORTEN STEEL PANELS

 $\frac{1}{8}$ " = 1'-0"

TRIM:
PAINTED ALUMINUM PROFILES. COLOR: BLACK

RAILING: 42" HIGH PAINTED STEEL RAILING WITH 4" X 4" GRID BALUSTER

WINDOWS:
DOUBLE GLAZED INSULATED
WINDOWS (ANDERSEN 400 SERIES OR APPROVED EQUAL). COLOR:

SIDING:GALVALUME VERTICAL RIBBED

RETAINING WALL: REDI-ROCK (OR APPROVED EQUAL) COBBLESTONE. COLOR: GRAY

RETAINING WALL:





 $\frac{1}{16}$ " = 1'-0"



ROOF AND TERRACE PLANTINGS: NOTE THAT THE RAILINGS AROUND BE PLANTED WITH HONEYSUCKLE
AND VIRGINIA CREEPER VINES.
PRIVATE TENANT ROOF DECKS WILL
BE PLANTED BY INDIVIDUAL

STAIR:STEEL OPEN GRATE STAIR AND RAILING. COLOR: BLACK

SECTIONAL GARAGE DOOR WITH OPAQUE GLASS PANELS. COLOR: BLACK

Elevation: North (South Similar)



Elevation: West

 $\frac{1}{16}$ " = 1'-0"

Aerial View Not to Scale

Site Plan Application
Sheet 6 of 12 - Renderings